


# Doc M shower room pack

#### Introduction

The Inta Doc M shower pack complies with the approved Document M of the Building Regulations and BS8300:2009. The Inta Doc M shower pack provides both left and right hand layouts without the need to specify right or left hand assemblies\*

\*NOTE. The drawing on page 2 illustrated a left hand layout, for right hand layouts this must be reversed.



- Complies with document M of the Building Regulations and BS8300:2009
- Lantac approved pack
- TMV3 approved shower
- Operating pressure range of 0.2 to 5 bar
- Available in white or blue

### Product Range

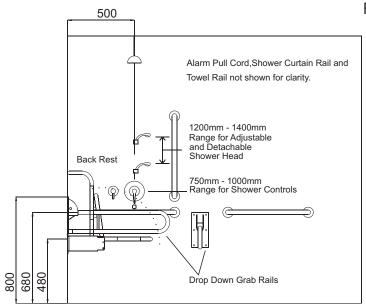
Description	Finish	Code No.
Doc M shower pack	White	DMPS902WH
Doc M shower pack	Blue	DMPS902BL

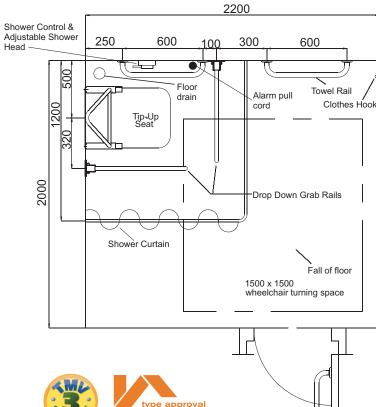






## Doc M shower room pack





ABC

inspiring confidence

#### **Pack Contents**

#### Shower valve and kit -

Concealed shower valve

Diverter

Riser rail, hose, handset and overhead shower

#### Shower seat with backrest

#### Rails -

Intacare 600mm support rails x 3

Intacare 765mm hinged support rail x 2

Intacare 450mm support rail x 1

Retro hook x 1

Shower curtain and rail

1200mm x 1200mm angled shower rail with ceiling support x 1

1000mm x 1200mm shower curtain x 2



Intatec limited,
Airfiled Industrial Estate,
Hixon,
Stafford
ST18 OPF
T. 01889 272180
F. 01889 272181
E. sales@intatec.co.uk
www.intatec.co.uk | www.antiscald.co.uk